

#### **PAPER • OPEN ACCESS**

# Inheritance factor on the physical properties in metallic glasses

To cite this article: Weiming Yang et al 2022 Mater. Futures 1 035601

View the <u>article online</u> for updates and enhancements.

## You may also like

- Multiscale structures and phase transitions in metallic glasses: A scattering perspective
Si Lan, , Zhenduo Wu et al.

- Recent development of chemically complex metallic glasses: from accelerated compositional design, additive manufacturing to novel applications J Y Zhang, Z Q Zhou, Z B Zhang et al.
- Normal stress effect on plastic yielding of notched metallic glass: a finite element simulation study
  Wen Zhong, Yanan Ren, Jing Hu et al.

Mater. Futures 1 (2022) 035601 (10pp) https://doi.org/10.1088/2752-5724/ac7fad

# Inheritance factor on the physical properties in metallic glasses

Weiming Yang<sup>1,10</sup>, Jiawei Li<sup>2,10</sup>, Hongyang Li<sup>1</sup>, Haishun Liu<sup>3,\*</sup>, Jinyong Mo<sup>3</sup>, Si Lan<sup>4,5</sup>, Maozhi Li<sup>6</sup>, Xun-Li Wang<sup>5,7</sup>, Jürgen Eckert<sup>8,9</sup> and Juntao Huo<sup>2,\*</sup>

- <sup>1</sup> School of Mechanics and Civil Engineering, State Key Laboratory for Geomechanics and Deep Underground Engineering, China University of Mining and Technology, Xuzhou 221116, People's Republic of China
- <sup>2</sup> CAS Key Laboratory of Magnetic Materials and Devices, Zhejiang Province Key Laboratory of Magnetic Materials and Application Technology, Ningbo Institute of Materials Technology and Engineering, Chinese Academy of Sciences, Ningbo, Zhejiang 315201, People's Republic of China School of Materials and Physics, China University of Mining and Technology, Xuzhou 221116, People's Republic of China
- <sup>4</sup> Herbert Gleiter Institute of Nanoscience, Nanjing University of Science and Technology, 200 Xiaolingwei Avenue, Nanjing 210094, People's Republic of China
- <sup>5</sup> Department of Physics, City University of Hong Kong, 83 Tat Chee Avenue, Hong Kong, People's Republic of China
- <sup>6</sup> Department of Physics, Beijing Key Laboratory of Opto-electronic Functional Materials and Micro-nano Devices, Renmin University of China, Beijing 100872, People's Republic of China
- <sup>7</sup> Center for Neutron Scattering, City University of Hong Kong Shenzhen Research Institute, 8 Yuexing 1st Road, Shenzhen Hi-Tech Industrial Park, Shenzhen 518057, People's Republic of China
- <sup>8</sup> Erich Schmid Institute of Materials Science, Austrian Academy of Science, 8700 Leoben, Austria

E-mail: liuhaishun@cumt.edu.cn and huojuntao@nimte.ac.cn

Received 25 May 2022, revised 22 June 2022 Accepted for publication 8 July 2022 Published 15 August 2022



#### **Abstract**

Material genetic engineering can significantly accelerate the development of new materials. As an important topic in material science and condensed matter physics, the development of metallic glasses (MGs) with specific properties has largely been the result of trial and error since their discovery in 1960. Yet, property design based on the physical parameters of constituent elements of MGs remains a huge challenge owing to the lack of an understanding of the property inheritance from constitute elements to the resultant alloys. In this work, we report the inherent relationships of the yield strength  $\sigma_y$ , Young's modulus E, and shear Modulus G with the valence electron density. More importantly, we reveal that the electronic density of states (EDOSs) at the Fermi surface ( $E_F$ ) is an inheritance factor for the physical properties of MGs. The physical properties of MGs are inherited from the specific element with the largest coefficient of electronic specific heat ( $\gamma_i$ ), which dominates the value of the EDOS at  $E_F$ . This work not only contributes to the understanding of property inheritances but also guides the design of novel MGs with specific properties based on material genetic engineering.

<sup>\*</sup> Authors to whom any correspondence should be addressed.



Original content from this work may be used under the terms of the Creative Commons Attribution 4.0 licence. Any fur-

ther distribution of this work must maintain attribution to the author(s) and the title of the work, journal citation and DOI.

<sup>&</sup>lt;sup>9</sup> Department of Materials Science, Chair of Materials Physics, Montanuniversität Leoben, 8700 Leoben, Austria

These authors made equal contributions.

Supplementary material for this article is available online

Keywords: metallic glasses, inheritance factor, mechanical properties, electronic density of state

#### 1. Introduction

As one of the important systems in condensed matter physics and material science, metallic glasses (MGs) have attracted intense attention over the past decades owing to their distinctive properties, e.g. high strength, good corrosion resistance, and excellent soft magnetic properties [1]. Since their discovery in 1960 [2], thousands of MG compositions have been developed based on a wide range of elements [3]. In parallel with experimental research, many theoretical works have sought to establish the relationships between the structure and physical properties of MGs [4-8]. However, theoretical predictions of properties remain challenging due to their disordered structures and metastable states. Consequently, the design of alloys with specific properties has largely been the result of trial-and-error efforts [9]. Material genetic engineering can greatly improve and accelerate the efficiency of the development of new materials [10, 11]. Therefore, revealing the key inheritance factor(s) that determine the properties of MGs is an urgent need for directing the development of new MGs.

Recently, Ma and Wang et al [12-14] demonstrated that a variety of MGs inherit their elastic modulus from the base components. Furthermore, in subsequent studies, other physical properties of MGs have been revealed to be related to the corresponding properties of the principal elements. Examples of this phenomenon include Gd-, Ho-, Dy-, Er-, and La-based MGs with promising magnetocaloric properties [15–17], Nd-, Pr-, and Sm-based MGs showing hard magnetic behavior [18], Ce-based MGs that display heavy fermionic behavior [19]; and superconductive MG systems exploiting the superconductive properties of La, Fe, Zr, Hf, and Cu [20–23]. While, for other MGs [24], it is not always the case. Many Cu-based MGs show elastic moduli that are markedly different from those of their base components (see table S1). For example, the bulk modulus of the Cu<sub>60</sub>Zr<sub>20</sub>Hf<sub>10</sub>Ti<sub>10</sub> glass is quite different from that of its base element Cu and is closer to the bulk modulus of Zr [13]. This underlines that the key inheritance factors determining MG properties are still unclear. The above results raise the following questions: what is the key factor that determines property inheritance in MGs? Revealing the physical parameters of the components that determine these properties is highly important for understanding the inheritance phenomenon and for accelerating the design of MGs with tailored properties.

In this work, we reveal the inheritance factor of physical properties from the perspective of electronic structure by analyzing a total of 90 MG compositions. We have found a universal scaling law that can be rationalized with the fundamental thermodynamics' principles [25, 26] and Fermi sphere-Brillouin zone interactions [27, 28]. Based on this scaling law, we provide a close correlation between the mechanical

properties and a certain component that dominates the electronic density of states (EDOSs) at the Fermi surface ( $E_F$ ) in MGs. These findings guide the design of novel MGs with desirable properties during material genetic engineering.

### 2. Materials and methods

Cu<sub>64</sub>Zr<sub>36</sub> and Ni<sub>45</sub>Ti<sub>20</sub>Zr<sub>25</sub>Al<sub>10</sub> (at. %) MGs with nominal compositions were prepared by arc-melting of a mixture of pure Cu (99.99%), Zr (99.99%), Ni (99.99%), Ti (99.99%) and Al (99.99%) in a highly purified argon atmosphere. Glassy ribbons were produced from these master alloys by rapid quenching onto a single copper wheel at a speed of 45 m s<sup>-1</sup>. Fe<sub>80</sub>P<sub>13</sub>C<sub>7</sub> and Fe<sub>74</sub>Mo<sub>6</sub>P<sub>13</sub>C<sub>7</sub> (at. %) MGs were prepared by torch-melting a mixture of pure Fe (99.9 mass %), Mo (99.9 mass %), C (99.95 mass %), and Fe<sub>3</sub>P (99.5 mass %) in a clear fused-silica tube under a high-purity argon atmosphere by a torch. The as-prepared master alloy ingots were fluxed in a fluxing agent composed of B<sub>2</sub>O<sub>3</sub> and CaO with a mass ratio of 3:1 at an elevated temperature for 4 h under a vacuum with a pressure of  $\sim 10$  Pa. After fluxing, each ingot was re-melted and cast into a copper mold with an inner diameter of 1.0 mm under a high-purity argon atmosphere.

The glassy nature of the obtained samples was ascertained by x-ray diffraction (D8 Advance, Bruker, Germany) using Cu  $K_{\alpha}$  radiation and by differential scanning calorimetry (DSC-404, NETZSCH, Germany) with a heating rate of 0.67 K  $s^{-1}$ . The bonding states were evaluated by xray photoelectron spectroscopy (XPS) using a Kratos AXIS ULTRA<sup>DLD</sup> instrument with a monochromic Al  $K_{\alpha}$  x-ray source ( $h\nu = 1486.6 \text{ eV}$ ). The power was 120 W and the x-ray spot size was set to  $700 \times 300 \ \mu m$ . The pass energy of the XPS analyzer was set at 20 eV. The base pressure of the analysis chamber was greater than  $5 \times 10^{-9}$  Torr. All of the spectra were calibrated using the binding energy of C 1 s (284.8 eV) as the reference, and the etching conditions of beam energy of 2 kV, extractor current of 100  $\mu$ A, and raster size of 4 mm. Oxygen-free surfaces of glassy samples were obtained by Ar-ion sputtering. Young's modulus and shear modulus were determined using a Quasar RUSpec resonant ultrasound spectrometer. The low-temperature specific heats of the studied amorphous alloys were evaluated using a physical property measurement system (Model-9, Quantum Design Systems, USA). The specific heat measurements were performed in triplicate and the final data were obtained by averaging the three results. The relative error for the specific heat measurements is less than 2%.

Molecular dynamics calculations were performed using the Vienna *ab initio* simulation package [29]. All simulations were carried out in the canonical ensemble with the temperature controlled by the Nose thermostat [30]. Cubic supercells

#### **Future perspectives**

As a new class of metastable materials with unique structures and excellent properties, metallic glasses have been one of the hot topics in the field of materials science. Establishing the relationship between components and their properties is the basis for the performance design of metallic glasses and the future direction in this field. Similar to the genetics of living things, some properties of metallic glasses are also inherited from the genes in some of their components. Revealing the inheritance factor on the physical properties in metallic glasses may provide the possibility for the performance optimization and design of novel metallic glasses in the future. This work may also provide novel ideas and methods for the design of intermetallic compounds based on materials genetic engineering.

containing 100 atoms were used, and the dimensions of the cells were estimated according to the alloy densities at room temperature. The cells were first melted and equilibrated at 2000 K, and then gradually cooled first to 1000 K and then to 300 K at a cooling rate of  $1.67 \times 10^{14}$  K s<sup>-1</sup> with a time step of 3 fs. A  $5 \times 5 \times 5$  Monkhorst-Pack mesh was used for k-point sampling, and the EDOSs were calculated considering spin polarization.

#### 3. Results and discussion

Figures 1(a)–(d) show the comparisons of Young's moduli (E)and shear moduli (G) between the Cu<sub>64</sub>Zr<sub>36</sub>, Ni<sub>45</sub>Ti<sub>20</sub>Zr<sub>25</sub>Al<sub>10</sub>,  $Fe_{80}P_{13}C_7$  and  $Fe_{74}Mo_6P_{13}C_7$  glassy samples (the glassy nature of samples was shown in figure S1) and their components, respectively. In figures 1(a) and (b), the values of elastic moduli are close to those of a single element, but this element is not the major component. For instance, for the Ni<sub>45</sub>Ti<sub>20</sub>Zr<sub>25</sub>Al<sub>10</sub> glass, E is 114 GPa, which is quite close to that of pure polycrystalline Ti (116 GPa) but is different from that of Ni (200 GPa) and Zr (98 GPa). This is unusual because the minor component rather than the major component appears to be responsible for the properties of MGs. An examination of figures 1(c) and (d) show that the elastic moduli are close to the corresponding values of their major component Fe, but minor changes in the Mo component (e.g. through microalloying) affect the values of the elastic moduli. E of  $Fe_{80}P_{13}C_7$ glass can be dramatically enhanced from 137 to 174 GPa, and G increases from 49 to 65 GPa when 6 at. % Mo was added. This phenomenon seems contradictory but is curious. It is well known that the interatomic bonding controls the elastic moduli of MGs [31] and the characteristics of interatomic bonds are mostly determined by the valence electrons (d, p, and/or s)[32]. To reveal the mechanism of inheritance in MGs, the XPS valence-band spectra, and spin-polarized total and partial DOS of the valence electrons in the corresponding MGs were obtained as shown in figures  $1(a^1)\sim(d^1)$ , respectively. The EDOS at  $E_F$  of Cu<sub>64</sub>Zr<sub>36</sub> and Ni<sub>45</sub>Ti<sub>20</sub>Zr<sub>25</sub>Al<sub>10</sub> MGs are dominated by the d electrons of Zr and Ti, respectively, as shown in figures 1(a<sup>1</sup>) and (b<sup>1</sup>), in good agreement with previous results [33]. As shown in figures 1(c<sup>1</sup>) and (d<sup>1</sup>), Fe contributes to most of the EDOS in the Fe-based MGs at  $E_{\rm F}$ , while the Mo d electrons also make a significant contribution to the EDOS at  $E_{\rm F}$  in Fe<sub>74</sub>Mo<sub>6</sub>P<sub>13</sub>C<sub>7</sub> (figure S2). It is observed that the modulus inheritance and electronic structure are correlated, namely, the elastic moduli of MGs are mainly inherited from the elements that dominate the EDOS at the  $E_{\rm F}$  in MGs.

To further explore the underlying physics of inheritance, the relationship between the elastic modulus and structural parameters was investigated. In previous studies, the elastic modulus of MGs was found to have a clear relationship to the glass transition temperature  $T_g$  and molar volume V [7, 34]. The inherent relationship of E with  $T_g$  and V of MGs in a universal scaling equation is given by [25, 26]:

$$E = 3R \left(\frac{2}{\varepsilon_{\rm E}}\right) \frac{T_{\rm g} - T_0}{V} \tag{1}$$

where R is the gas constant,  $T_0$  is room temperature,  $\varepsilon_E$  is the room temperature elastic limit of bulk MGs (BMGs) that is approximately 2% [35]. Since  $E = \sigma_y/\varepsilon_E$  and E = 2.61 G [24], we can thus obtain a universal scaling relationship between  $\sigma_y$ , G, and  $(T_g-T_0)/V$ .

Recently, fractal concepts have been introduced to describe atomic structure [36, 37]. These models have been invoked to explain the widely observed noncubic power laws (D) correlating the positions of the first sharp diffraction peak,  $q_1$ , with V [37], that is:

$$V \sim (1/q_1)^{\mathcal{D}}.\tag{2}$$

From equations (1) and (2), a strong dependence of the mechanical properties on the structural vector  $q_1$  can be obtained as follows:

$$E = \frac{6R(T_{\rm g} - T_0)q_1^{\rm D}}{C_1 \varepsilon_{\rm E}}$$
 (3)

where  $C_1$  is a constant. The above relationship is generally applicable to different types of MGs, independent of their chemical compositions and bonding types. Thus, different types of MGs should follow a similar underlying mechanism of deformation and fracture. Generally, an increase in  $T_{\rm g}$  and  $q_1$  will result in a stronger MG and vice versa. In figure 2, we plotted the correlations between the mechanical properties  $\sigma_{\rm v}$ (a), E (b), and G (c) and  $q_1$  for 57 MGs (the data are summarized in table S2) as solid lines. It is observed that equation (3) fits the experimental results well, verifying the existence of an intrinsic correlation. The value of the exponent D extracted from the fitting (2.45) is consistent with D = 2.3 [37] and 2.5 [38] that have been measured for MGs in previous work. This indicates that although the fractal atomic packing in MGs has not been proven [39], the conclusions obtained by using this fractal model are acceptable and are in good agreement with the experimental results.

Furthermore, many studies [27, 28, 41] have shown that MGs are stabilized when the assumed spherical Fermi surface coincides with the diffused pseudo-Brillouin zone boundary, which can be expressed as  $q_1 = 2k_F$ , where  $k_F$  is the Fermi wave vector. This is also known as Fermi surface-Brillouin zone interaction or the Hume-Rothery stabilization mechanism [42]. All binary and some ternary MGs compositions have

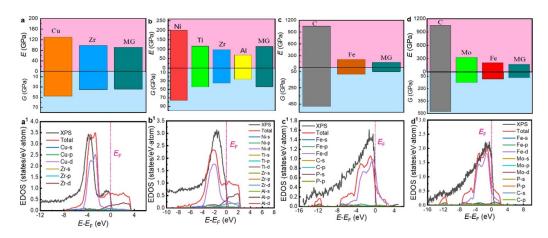
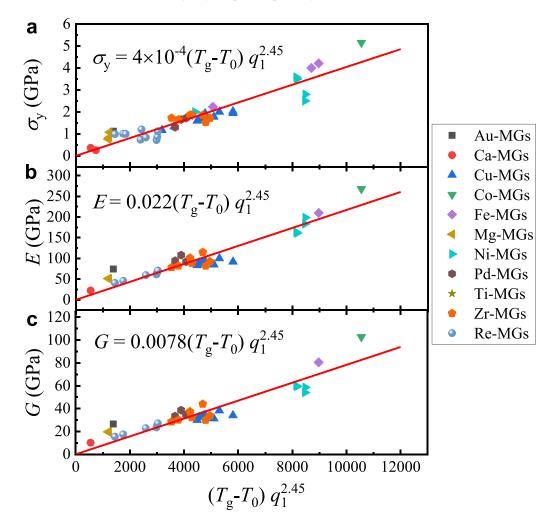


Figure 1. Comparisons of Young's moduli (*E*) and shear moduli (*G*) for the (a)  $Cu_{64}Zr_{36}$ , (b)  $Ni_{45}Ti_{20}Zr_{25}Al_{10}$ , (c)  $Fe_{80}P_{13}C_7$  and (d)  $Fe_{74}Mo_6P_{13}C_7$  glassy samples and their components. (a1) $\sim$ (d1) XPS spectra and electronic densities of states for the  $Cu_{64}Zr_{36}$ ,  $Ni_{45}Ti_{20}Zr_{25}Al_{10}$ ,  $Fe_{80}P_{13}C_7$ , and  $Fe_{74}Mo_6P_{13}C_7$  glassy samples, respectively.



**Figure 2.** Relationship between yield strength  $\sigma_y$  (a), Young's modulus E (b), shear modulus G (c),  $T_g$ , and structural vector  $q_1$  for 57 MGs [40].

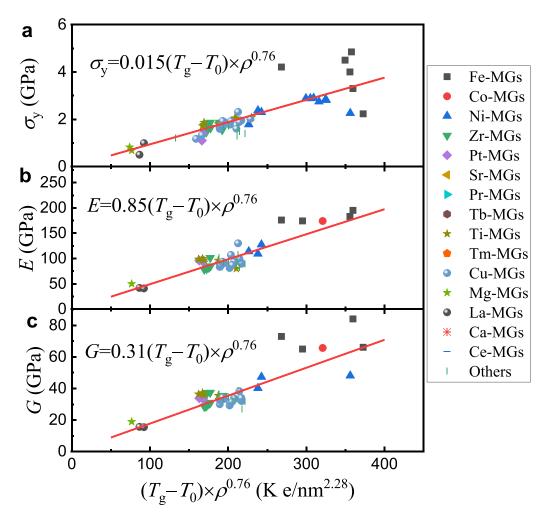
been precisely verified experimentally to satisfy the stability criterion [43]. Then, a universal correlation between E and  $k_{\rm F}$  can be obtained as:

On the one hand,  $k_{\rm F}$  can be given by  $k_{\rm F} = 2\pi (\frac{3\rho}{8\pi})^{1/3}$  [28], where  $\rho$  is the valence electron density. The correlation between E and  $\rho$  can then be described by:

$$E = \frac{2^{D} \cdot 6R(T_{g} - T_{0})k_{F}^{D}}{C_{1}\varepsilon_{E}}.$$

$$(4)$$

$$E = C(T_{g} - T_{0})\rho^{D/3}$$



**Figure 3.** Relationship between yield strength  $\sigma_y$  (a), Young's modulus E (b), shear modulus G (c), glass transition temperature  $T_g$ , and valence electron density  $\rho$  for a variety of MGs [14, 24, 40].

where C is a constant. It is noted that equation (5) is based on the assumption that  $q_1$  represents the effect of both atomic spacing V and valence electron density  $\rho$ . Fortunately, MGs can be considered metallic materials with isotropic electron clouds. Despite the lack of long-range periodicity in their atomic structures, MGs can be considered virtually isotropic (i.e. a close-to-spherical symmetry) even down to the atomic level [40]. Thus, the  $2k_F = q_1$  relationship is valid, as can be further confirmed in figure 3. As shown in figure 3(a), equation (5) fits the experimental data well (the data are also summarized in table S3), demonstrating that  $\sigma_v$  of MGs is intrinsically linked with  $\rho$ , which is also consistent with previous works [44]. A remarkable agreement was also observed between the calculated and measured E and G values of various MGs, as shown in figures 3(b) and (c), respectively. Thus, equation (5) demonstrates that in MGs, Young's modulus is directly related to the valence electron density.

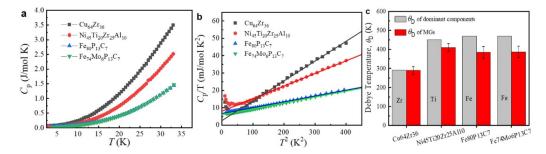
On the other hand, EDOS at the Fermi level  $n(E_{\rm F})$  and  $k_{\rm F}$  is also related to each other by  $k_{\rm F} = \frac{n(E_{\rm F})}{\pi^2 \hbar^2 mV}$  [45]. Then, the relationship between E and  $n(E_{\rm F})$  can be expressed as:

$$E = C(T_{\rm g} - T_0) \left[ \frac{n(E_{\rm F})}{V} \right]^{\rm D}. \tag{6}$$

Equation (6) indicates that the mechanical properties of MGs depended on the EDOS at  $E_{\rm F}$ . A straightforward way to obtain experimental information regarding the EDOS at  $E_{\rm F}$  is to measure the low-temperature specific heat  $C_p$ . The EDOS at  $E_{\rm F}$  is directly related to the linear term temperature coefficient of the electronic specific heat [46],  $\gamma = (1/3)\pi^2k_{\rm B}^2(1+\lambda_{\rm ep})$   $n(E_{\rm F})$ , where  $k_{\rm B}$  is the Boltzmann constant and  $\lambda_{\rm ep}$  accounts for the enhancement of  $\gamma$  due to the electron-phonon interaction. Since the electron-phonon enhancement turns out to be of minor importance [47], the composition dependence of  $\gamma$  already reflects the band structure at  $E_{\rm F}$  well. The relationship between E and  $\gamma$  can be approximately expressed as:

$$E = A \left( T_{g} - T_{0} \right) \left[ \frac{\gamma}{V} \right]^{D} + B \tag{7}$$

where A and B are constants. This indicates that the mechanical properties should be related to  $\gamma$  and  $n(E_{\rm F})$  values of MGs. To confirm this correlation, the  $C_p$  values of Cu<sub>64</sub>Zr<sub>36</sub>, Ni<sub>45</sub>Ti<sub>20</sub>Zr<sub>25</sub>Al<sub>10</sub>, Fe<sub>80</sub>P<sub>13</sub>C<sub>7</sub>, and Fe<sub>74</sub>Mo<sub>6</sub>P<sub>13</sub>C<sub>7</sub> BMGs are presented in figure 4(a).  $C_p$  can be separated into the linear electronic contribution ( $\gamma T$ ) and the cubic Debye's contribution ( $\delta T^3$ ) below 20 K [48],  $\delta = 12\pi^4 R/(5\theta_{\rm D}^{~3})$ , where  $\theta_{\rm D}$  is the Debye temperature. The relationship between  $C_p$  and T can be



**Figure 4.** Specific heat  $C_p$  of the MGs in the temperature range from 3 to 33 K. (a) Specific heat plotted versus the temperature. (b) Specific heat, shown as  $C_p/T$  vs  $T^2$ , where the solid lines are the results of the fitting of the specific heat data to  $C_p/T = \gamma + \delta T^2$ . (c) Histograms of  $\theta_D$  for MGs and one of their dominant components.

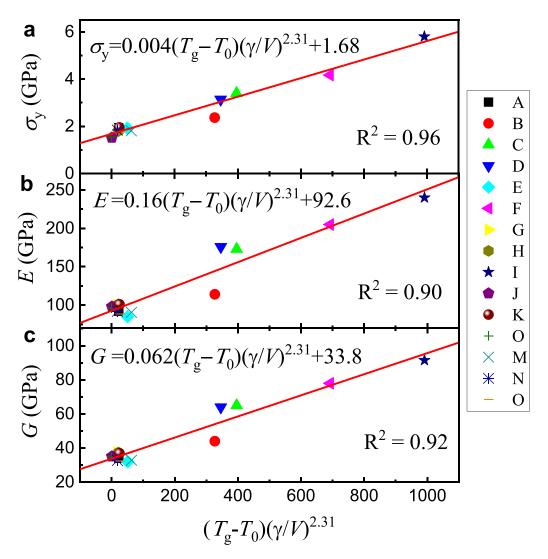
**Table 1.** Summary of the glass transition temperature  $T_g$ , calculated molar volume V, yield strength  $\sigma_y$ , Young's modulus E, shear modulus G, and linear term low-temperature coefficient of the electronic specific heat  $\gamma$  of 15 MGs [14, 24]. The values of molar volumes V of the MGs are calculated according to the rule of mixtures [49].

Label	Composition	$T_{g}(K)$	$V (\text{cm}^3 \text{ mol}^{-1})$	σ <sub>y</sub> (GPa)	E (GPa)	G (GPa)	$\gamma  (\mathrm{mJ}  \mathrm{mol}^{-1}  \mathrm{K}^2)$	References.
A	Cu <sub>64</sub> Zr <sub>36</sub>	744	9.646	1.94	92	34	2.64	This work
В	$Ni_{45}Ti_{20}Zr_{25}Al_{10}$	733	9.110	2.37	114	44	8.01	This work
C	$Fe_{74}Mo_6P_{13}C_7$	715	6.999	3.30	173	65	6.00	This work
D	$Fe_{80}P_{13}C_{7}$	669	6.740	3.14	137	49	6.70	This work
E	$Cu_{50}Zr_{50}$	733	10.451	1.92	85	32	4.30	[50]
F	$(Fe_{0.8}Co_{0.2})_{72}B_{20}Si_4Nb_4$	830	6.218	4.17	205	78	6.94	[51]
G	Zr <sub>46.75</sub> Ti <sub>8.25</sub> Cu <sub>7.5</sub> Ni <sub>10</sub> Be <sub>27.5</sub>	623	9.930	1.83	100	37.2	2.82	[52]
Н	$Zr_{41}Ti_{14}Cu_{12.5}Ni_{10}Be_{22.5}$	620	9.788	1.8	101	37.4	3.03	[53]
I	Co <sub>56</sub> Ta <sub>9</sub> B <sub>35</sub>	945	5.923	5.80	240	91.5	7.10	[54]
J	$Pd_{40}Ni_{10}Cu_{30}P_{20}$	564	7.959	1.52	98	35.1	0.67	[52]
K	$Cu_{60}Zr_{20}Hf_{10}Ti_{10}$	734	9.501	1.95	101	36.9	2.73	[55]
L	Pd <sub>77.5</sub> Cu <sub>6</sub> Si <sub>16.5</sub>	630	8.742	1.55	96	34.8	0.40	[56]
M	$Cu_{45}Zr_{45}Al_7Gd_3$	670	10.645	1.81	90.6	32.9	4.90	[57]
N	$Pd_{40}Ni_{40}P_{20}$	630	7.6805	1.84	91.9	32.7	2.19	[50]
O	$Zr_{52.5}Ti_{5}Cu_{17.9}Ni_{14.6}Al_{10} \\$	672	10.768	1.77	88.6	32.3	3.44	[58]

fitted using  $C_p/T = \gamma + \delta T^2$  with different  $\gamma$  and  $\delta$ . The results of this fit are shown in figure 4(b) and demonstrate the good linear relationships between  $C_p/T$  and  $T^2$  for these MGs. The  $\theta_{\rm D}$  values of these MGs derived from the  $\delta$  coefficients and those of their components are compared in figure 4(c). Similar to EDOS and moduli inheritance, the  $\theta_{\rm D}$  of these MGs are also inherited from one of their components. The  $\gamma$  values of MGs, together with their  $\sigma_{\rm y}$ , E, G, V, and  $T_{\rm g}$  are summarized in table 1.

The relationships between  $\sigma_y$ , E, and G vs  $\gamma/V$  are shown by the solid lines plotted in figure 5. It is observed that equation (7) fits the experimental results very well, verifying the existence of a correlation between the mechanical properties and  $\gamma$  values. Generally, two characteristics of the electron-density distribution, namely bond directionality and charge polarizability, determine the strength and modulus [31]. In principle, the bonding characteristics mainly depend on the EDOS at  $E_F$ . The  $\gamma$  values are determined by all the electrons contained in the components and their hybridization [59, 60]. If the effects of covalent bonds and electron hybridization are not considered, the  $\gamma$  of a MG shows a correlation with a weighted average of the coefficient of the electronic specific heat  $\gamma_i$  for the constituent element,  $\gamma = \Sigma \gamma_i \times f_i$ , where

 $f_i$  denotes the atomic percentage of the constituent element. It indicates that the component with the largest  $\gamma_i \times f_i$  that dominates the EDOS at  $E_F$  has a decisive influence on the physical properties of MGs. The minor changes in atom components (e.g. through microalloying) may significantly change the EDOS of an MG and accordingly influence the physical properties. As shown in figure 6,  $\gamma_{Cu}=0.7~\text{mJ mol}^{-1}~\text{K}^2$  is much smaller than  $\gamma_{Zr}=2.8~\text{mJ mol}^{-1}~\text{K}^2$ , which means that the EDOS at  $E_F$  of Cu–Zr glassy systems is mainly dominated by Zr rather than by Cu. Moreover,  $\gamma_{\rm Ce} = 1620 \text{ mJ mol}^{-1} \text{ K}^2$ is much larger than  $\gamma_{La} = 10 \text{ mJ mol}^{-1} \text{ K}^2$ . In  $(\text{Ce}_x \text{La}_{100-x})$ based MGs ( $x = 10 \sim 80$ ) [61], even though the Ce content is very low, the EDOS value at  $E_F$  of  $(Ce_{10}La_{90})_{68}Al_{10}Cu_{20}Co_2$ glass is mainly determined by Ce [62]. Correspondingly, the elastic moduli of (Ce<sub>10</sub>La<sub>90</sub>)<sub>68</sub>Al<sub>10</sub>Cu<sub>20</sub>Co<sub>2</sub> MG are closer to those of Ce rather than to those of La (the data are also summarized in table S4). These results further confirm that EDOS at  $E_{\rm F}$  or the  $\gamma_i$  value is an inheritance factor of physical properties in MGs, i.e. the basic physical properties of MGs are inherited from a certain component with the largest  $\gamma_i \times f_i$ . The properties of the MGs can be judged preliminarily through the  $\gamma_i$  values in figure 6 and their atomic percentage  $f_i$ .



**Figure 5.** Relationship between yield strength  $\sigma_y$  (a), Young's modulus E (b), shear modulus G (c), glass transition temperature  $T_g$ , and low-temperature coefficient of the electronic specific heat  $\gamma$  for 15 MGs.

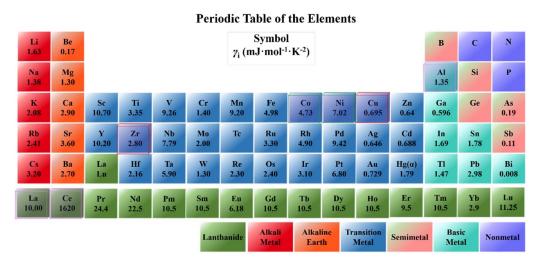


Figure 6. Experimental values [63] of the linear term temperature coefficients  $\gamma_i$  of electronic specific heat for a great number of elements.

Physical properties	MGs	Values of MGs	Dominate components	Values of components	References
Magnetocaloric effect	Gd <sub>53</sub> Al <sub>24</sub> Co <sub>20</sub> Zr <sub>3</sub>	9.40 (5T)	Gd	9.8 (5T)	[16]
_	$Gd_{33}Er_{22}Al_{25}Co_{20}$	9.47 (5T)	Gd	9.8 (5T)	[16]
	$Gd_{55}Ni_{25}Al_{20}$	9.76 (5T)	Gd	9.8 (5T)	[64]
Debye temperature	$Zr_{55}Al_{10}Ni_{10}Cu_{15}Be_{10}$	297 K	Zr	291 K	[24]
	$Fe_{60}Cr_{10}Mo_{9}C_{13}B_{6}Er_{2}$	471 K	Fe	470 K	[24]
	$Ca_{65}Mg_{8.54}Li_{9.96}Zn_{16.5}$	221 K	Ca	230 K	[24]
Superconducting temperature	$La_{60}Cu_{20}Ni_{10}Al_{10}$	2.5 K	La	6.0 K	[20]
	$Fe_{30}Zr_{70}$	1.9 K	Fe	2.1 K	[65]
	$Zr_{54}Cu_{46}$	0.9 K	Zr	0.85 K	[66]
	$Zr_{50}Cu_{50}$	0.7 K	Zr	0.85 K	[66]

**Table 2.** The physical properties of some typical metallic glasses inherit from their component.

Although we have mainly focused on the inheritance factor of elastic moduli in MGs, the other physical properties such as magnetocaloric effects, Debye temperature, and superconducting temperature also follow the inheritance, as examples in table 2. The physical properties of the MGs are dominated by the major contribution composition to the  $\gamma$  (the EDOS at  $E_{\rm F}$ ). Thus, the  $\gamma_i$  values in figure 6 can be used to design tailored properties of MGs by high-throughput computational simulation and/or machine learning.

It was found that elastic properties of MGs are primarily determined by their base pure polycrystalline components [12], and usually increased by about 30% after crystallization [67]. In principle, trends similar to the physical properties inheritance and correlations observed here should also exist for intermetallic compounds; however, due to a large number of dislocations and/or defects in MGs after crystallization, the factors affecting mechanical properties are more complex, and it is difficult to determine quantitative relationships between EDOS and mechanical properties. Furthermore, due to covalent bonds and sp-d hybridization, the assignment of valence electrons is complicated in most alloys containing transition metals, metalloids, and/or rare earth [59, 60]. The data scatter observed for metalloid glasses, such as Fe-, Co-, Ni-, Pd-, and Pt-based MGs, may be considered due to the perturbations stemming from the above-mentioned effects. In particular, Fe-based MGs usually contain non-metallic elements such as B, Si, P, and C [68]. These elements will form covalent bonding with Fe and generate sp-d hybridization [59]. This results in that the electron's contribution  $\gamma_i$  to the parameter  $\gamma$  is no longer a weighted average. Therefore, the scattering of Fe-based MGs is far more than that of others. Fortunately, the transition metals can be treated as if they have one free electron per atom [27], and the presence of the Fermi sphere-Brillouin zone interaction has been both theoretically and experimentally confirmed in transition metal and rare earth MGs [28, 69]. The E, G, and  $\sigma_v$  are complex material parameters that may be influenced by the 'micro-structure', fracture and deformation mode, preparation, loading conditions, specimen size, and aspect ratio geometry. It is important to mention that the  $T_g$  and molar volume V depends on the thermal history, such as aging, rejuvenation, and processing conditions. The structural heterogeneity and atomic density fluctuation froze during rapid quenching are also expected to result in the fluctuation of free-volume regions, valence electron density, and low-temperature specific heat. In the freevolume regions, where mechanical coupling to the surrounding atomic environment is weak, inelastic relaxation becomes possible by local atom rearrangements, without affecting the surrounding atomic environment significantly [25, 70]. Thus, these sites are the preferred regions to initiate the scattering of data. If these effects can be ruled out, the theoretical and experimental values of MGs will likely show better agreement. Namely, considering the large phase space of possible metallic glass compositions and their multicomponent nature, their exploration as the result of trial-and-error efforts will be very time-consuming. By contrast, if it is known that the EDOS at  $E_{\rm F}$  is controlled by a certain element, then only calculations for the properties of that element are possible to predict the properties of MGs. Thus, this work may help to design novel MGs with specific properties.

#### 4. Conclusions

In summary, we have successfully derived a universal scaling law based on fundamental thermodynamics' principles and Fermi sphere-Brillouin zone interactions. The linearity between mechanical properties and glass transition temperature unambiguously demonstrates that the linear elastic properties of MGs are dominated by structural vector and/or valence electron density. It was found that the EDOS at  $E_{\rm F}$  is an inheritance factor of physical properties in MGs, i.e. the elastic moduli of MGs are inherited from the components of the MGs that dominate the EDOS at  $E_{\rm F}$ . This work can be used to design novel MGs with specific properties and will have a significant impact on material genetic engineering.

#### **Acknowledgments**

We thank Professor Q Li for his assistance in sample preparations. We acknowledge Y C Wang and W B Zhang for their assistance with simulations. We also thank W Y Li for their assistance with data collection. This work was supported by the National Natural Science Foundation

of China (Nos. 51871237 and 52171165). Additional support was provided through the European Research Council under the Advanced Grant 'INTELHYB—Next Generation of Complex Metallic Materials in Intelligent Hybrid Structures' (No. ERC-2013-ADG-340025).

#### **Author contributions**

W M Yang, J W Li, H S Liu, and J T Huo conceived and designed the research and analysis. H Y Li contributed to data collection. J Y Mo and M Z Li performed the MD simulations. W M Yang, H S Liu, S Lan, X-L Wang, M Z Li, J Eckert, and J T Huo performed the data analysis and wrote the paper with assistance from all authors. All authors contributed to the analysis of the results and the discussion in the manuscript.

#### **Conflict of interest**

The authors declare no competing financial interests.

#### **ORCID iD**

Haishun Liu https://orcid.org/0000-0003-4505-5980

#### References

- [1] Zhang J Y *et al* 2022 Recent development of chemically complex metallic glasses: from accelerated compositional design, additive manufacturing to novel applications *Mater. Futures* 1 012001
- [2] Clement W, Willens R H and Duwez P 1960 Non-crystalline structure in solidified Gold-Silicon alloys *Nature* 187 869–70
- [3] Xiong J, Shi S-Q and Zhang T-Y 2020 A machine-learning approach to predicting and understanding the properties of amorphous metallic alloys *Mater. Des.* 187 108378
- [4] Spaepen F 1977 A microscopic mechanism for steady state inhomogeneous flow in metallic glasses *Acta Metall*. 25 407–15
- [5] Langer J 2006 Shear-transformation-zone theory of deformation in metallic glasses Scr. Mater. 54 375–9
- [6] Chen Y, Jiang M Q and Dai L H 2011 How does the initial free volume distribution affect shear band formation in metallic glass? Sci. China Phys. Mech. Astron. 54 1488–94
- [7] Zaccone A and Terentjev E M 2013 Disorder-assisted melting and the glass transition in amorphous solids *Phys. Rev. Lett.* 110 178002
- [8] Zaccone A and Scossa-Romano E 2011 Approximate analytical description of the nonaffine response of amorphous solids *Phys. Rev.* B 83 184205
- [9] Li M-X, Zhao S-F, Lu Z, Hirata A, Wen P, Bai H-Y, Chen M, Schroers J, Liu Y and Wang W-H 2019 High-temperature bulk metallic glasses developed by combinatorial methods *Nature* 569 99
- [10] Sparks T D, Kauwe S K, Parry M E, Tehrani A M and Brgoch J 2020 Machine learning for structural materials Ann. Rev. Mater. Res. 50 27
- [11] Fan Z, Ding J and Ma E 2020 Machine learning bridges local static structure with multiple properties in metallic glasses *Mater. Today* 40 48
- [12] Ma D, Stoica A D, Wang X L, Lu Z P, Clausen B and Brown D W 2012 Elastic moduli inheritance and the

- weakest link in bulk metallic glasses *Phys. Rev. Lett.* **108** 085501
- [13] Wang W H 2012 Metallic glasses: family traits *Nat. Mater.* 11 275–6
- [14] Wang W H 2012 Properties inheritance in metallic glasses J. Appl. Phys. 111 123519
- [15] Luo Q and Wang W H 2010 Magnetocaloric effect in rare earth-based bulk metallic glasses J. Alloys Compd. 495 209–16
- [16] Luo Q, Zhao D, Pan M and Wang W 2006 Magnetocaloric effect in Gd-based bulk metallic glasses Appl. Phys. Lett. 89 081914
- [17] Li F, Feng J, Yi J, Wang G, Wang J-Q and Huo J 2020 Magnetocaloric properties of LaFe11.4Si1.6 based amorphous alloys *J. Alloys Compd.* 845 156191
- [18] Wei B, Löser W, Xia L, Roth S, Pan M, Wang W and Eckert J 2002 Anomalous thermal stability of Nd-Fe-Co-Al bulk metallic glass Acta Mater. 50 4357–67
- [19] Tang M, Bai H, Wang W, Bogdanov D, Winzer K, Samwer K and Egami T 2007 Heavy-fermion behavior in cerium-based metallic glasses *Phys. Rev.* B 75 172201
- [20] Tang M B, Bai H Y, Pan M X, Zhao D Q and Wang W H 2005 Bulk metallic superconductive La<sub>60</sub>Cu<sub>20</sub>Ni<sub>10</sub>Al<sub>10</sub> glass J. Non-Cryst. Solids 351 2572–5
- [21] Tenhover M and Johnson W 1983 Superconductivity and the electronic structure of Zr-and Hf-based metallic glasses Phys. Rev. B 27 1610
- [22] Onn D, Wang L and Fukamichi K 1983 Superconductivity in Fe-Zr, Ni-Zr and Cu-Zr amorphous metal alloys: analysis of low temperature specific heat *Solid State Commun*. 47 479–83
- [23] Vora A M and Gandhi A L 2020 Theoretical investigation of superconducting state parameters of some bulk metallic glasses using pseudopotential approach *J. Supercond. Nov. Magn.* 33 323–30
- [24] Wang W H 2012 The elastic properties, elastic models and elastic perspectives of metallic glasses *Prog. Mater. Sci.* **57** 487–656
- [25] Liu Y, Liu C, Wang W, Inoue A, Sakurai T and Chen M 2009 Thermodynamic origins of shear band formation and the universal scaling law of metallic glass strength *Phys. Rev.* Lett. 103 065504
- [26] Yang B, Liu C T and Nieh T 2006 Unified equation for the strength of bulk metallic glasses Appl. Phys. Lett. 88 221911–3
- [27] Nagel S and Tauc J 1975 Nearly-free-electron approach to the theory of metallic glass alloys *Phys. Rev. Lett.* 35 380
- [28] Dong C, Wang Z-J, Zhang S and Wang Y-M 2020 Review of structural models for the compositional interpretation of metallic glasses *Int. Mater. Rev.* 65 286–96
- [29] Kresse G and Furthmüller J 1996 Efficiency of ab-initio total energy calculations for metals and semiconductors using a plane-wave basis set Comput. Mater. Sci. 6 15–50
- [30] Nosé S 1984 A unified formulation of the constant temperature molecular dynamics methods J. Chem. Phys. 81 511–9
- [31] Eberhart M E, Latanision R and Johnson K 1985 Overview no. 44: the chemistry of fracture: a basis for analysis *Acta Metall.* 33 1769–83
- [32] Niu H, Chen X-Q, Liu P, Xing W, Cheng X, Li D and Li Y 2012 Extra-electron induced covalent strengthening and generalization of intrinsic ductile-to-brittle criterion *Sci. Rep.* 2 1–6
- [33] Oelhafen P, Hauser E and Güntherodt H-J 1980 Varying d-band splitting in glassy transition metal alloys *Solid State Commun.* 35 1017–9
- [34] Egami T 1997 Universal criterion for metallic glass formation *Mater. Sci. Eng.* A **226** 261–7
- [35] Cubuk E D, Ivancic R, Schoenholz S S, Strickland D, Basu A, Davidson Z, Fontaine J, Hor J L, Huang Y-R and Jiang Y

- 2017 Structure-property relationships from universal signatures of plasticity in disordered solids *Science* **358** 1033–7
- [36] Chen D Z, Shi C Y, An Q, Zeng Q, Mao W L, Goddard W A and Greer J R 2015 Fractal atomic-level percolation in metallic glasses *Science* 349 1306–10
- [37] Ma D, Stoica A D and Wang X-L 2009 Power-law scaling and fractal nature of medium-range order in metallic glasses *Nat. Mater.* 8 30–34
- [38] Zeng Q, Lin Y, Liu Y, Zeng Z, Shi C Y, Zhang B, Lou H, Sinogeikin S V, Kono Y and Kenney-Benson C 2016 General 2.5 power law of metallic glasses *Proc. Natl Acad.* Sci. 113 1714–8
- [39] Ding J, Asta M and Ritchie R O 2017 On the question of fractal packing structure in metallic glasses *Proc. Natl* Acad. Sci. 114 8458–63
- [40] Wu Y, Wang H, Cheng Y, Liu X, Hui X, Nieh T, Wang Y and Lu Z 2015 Inherent structure length in metallic glasses: simplicity behind complexity *Sci. Rep.* **5** 12137
- [41] Häussler P 1992 Interrelations between atomic and electronic structures-liquid and amorphous metals as model systems *Phys. Rep.* **222** 65–143
- [42] Häussler P 1983 Evidence for a new Hume-Rothery phase with an amorphous structure *Z. Phys.* B **53** 15–26
- [43] Han G, Qiang J, Li F, Yuan L, Quan S, Wang Q, Wang Y,
  Dong C and Häussler P 2011 The e/a values of ideal
  metallic glasses in relation to cluster formulae *Acta Mater*.
  59 5917–23
- [44] Pang J, Tan M and Liew K 2013 On valence electron density, energy dissipation and plasticity of bulk metallic glasses J. Alloys Compd. 577 S56–S65
- [45] Ashcroft N W and Mermin N D 1976 Solid state physics (Philadelphia: Saunders College) Appendix N, 166 (2010)
- [46] Bakonyi I, Ebert H and Liechtenstein A 1993 Electronic structure and magnetic susceptibility of the different structural modifications of Ti, Zr, and Hf metals *Phys. Rev.* B 48 7841–9
- [47] Kanemaki S, Suzuki M, Yamada Y and Mizutani U 1988 Low temperature specific heat, magnetic susceptibility and electrical resistivity measurements in Ni-Ti metallic glasses J. Phys. F 18 105
- [48] Yang W M *et al* 2014 Correlation of atomic packing with the boson peak in amorphous alloys *J. Appl. Phys.* **116** 123512
- [49] Lewandowski J, Wang W and Greer A 2005 Intrinsic plasticity or brittleness of metallic glasses Phil. Mag. Lett. 85 77–87
- [50] Li Y, Yu P and Bai H Y 2008 Study on the boson peak in bulk metallic glasses J. Appl. Phys. 104 013520
- [51] Yang W, Liu H, Dun C, Li J, Zhao Y and Shen B 2013 Nearly free electron model to glass-forming ability of multi-component metallic glasses J. Non-Cryst. Solids 361 82–85
- [52] Yu H B, Wang W H and Bai H Y 2010 An electronic structure perspective on glass-forming ability in metallic glasses Appl. Phys. Lett. 96 081902
- [53] Bai H Y, Luo J L, Zhang J and Chen Z J 2002 Low temperature specific heat of a typical glass forming alloy J. Appl. Phys. 91 9123–7

- [54] Kanemaki S, Takehira O, Fukamichi K and Mizutani U 1989 Low-temperature specific heats and magnetic properties of Co<sub>100-x</sub>Zr<sub>x</sub> metallic glasses over a wide concentration range x= 10-80 J. Phys.: Condens. Matter 1 5903
- [55] Wang Z, Sun B and Lu J 2011 Effects of crystallization on low-temperature specific heat capacity of Cu<sub>60</sub>Zr<sub>20</sub>Hf<sub>10</sub>Ti<sub>10</sub> bulk metallic glass *Trans. Nonferr. Met. Soc. China* 21 1309–13
- [56] Chen H and Haemmerle W 1972 Excess specific heat of a glassy Pd<sub>77.5</sub>Cu<sub>6</sub>Si<sub>16.5</sub> alloy at low temperature J. Non-Cryst. Solids 11 161–9
- [57] Li Y, Bai H, Wang W and Samwer K 2006 Low-temperature specific-heat anomalies associated with the boson peak in CuZr-based bulk metallic glasses *Phys. Rev.* B 74 052201
- [58] Hou L, Liu H, Liu Q, Dun C, Yang W, Huo J and Dou L 2015 Effects of crystallization on boson peak of Zr<sub>52.5</sub>Cu<sub>17.9</sub>Ni<sub>14.6</sub>Al<sub>10</sub>Ti<sub>5</sub> bulk metallic glass *J. Low Temp. Phys.* 178 11–17
- [59] Yuan C C et al 2020 Impact of hybridization on metallic-glass formation and design Mater. Today 32 26–34
- [60] Guan P F, Fujita T, Hirata A, Liu Y H and Chen M W 2012 Structural origins of the excellent glass forming ability of Pd<sub>40</sub>Ni<sub>40</sub>P<sub>20</sub> Phys. Rev. Lett. 108 175501
- [61] Liu X F, Wang R J, Zhao D Q, Pan M X and Wang W H 2007 Bulk metallic glasses based on binary cerium and lanthanum elements Appl. Phys. Lett. 91 041901
- [62] Steiner P, Hochst H and Hufner S 1977 XPS valence bands of La, Ce and Gd and their aluminium alloys J. Phys. F 7 L145–9
- [63] Kittel C 2005 Introduction to Solid State Physics (Beijing: Chemical Industry Press)
- [64] Luo Q and Wang W H 2009 Rare earth based bulk metallic glasses J. Non-Cryst. Solids 355 759–75
- [65] Moruzzi V L, Oelhafen P, Williams A R, Lapka R, Guntherodt H-J and Kubler J 1983 Theoretical and experimental electronic structure of Zr-based transition-metal glasses containing Fe, Co, Ni, Cu, Rh, and Pd Phys Rev. B 27 2049–54
- [66] Garoche P and Bigot J 1983 Comparison between amorphous and crystalline phases of copper-zirconium alloys by specific-heat measurements *Phys. Rev.* B 28 6886–95
- [67] Vasiliev A N, Voloshok T N, Granato A V, Joncich D M, Mitrofanov Y P and Khonik V A 2009 Relationship between low-temperature boson heat capacity peak and high-temperature shear modulus relaxation in a metallic glass *Phys. Rev.* B 80 172102
- [68] Yang W M, Liu H S, Zhao Y C, Inoue A, Jiang K M, Huo J T, Ling H B, Li Q and Shen B L 2014 Mechanical properties and structural features of novel Fe-based bulk metallic glasses with unprecedented plasticity Sci. Rep. 4 6233
- [69] Mizutani U, Takeuchi T and Sato H 2004 Interpretation of the Hume-Rothery rule in complex electron compounds: γ-phase Cu<sub>5</sub>Zn<sub>8</sub> Alloy, FK-type Al<sub>30</sub>Mg<sub>40</sub>Zn<sub>30</sub> and MI-type Al<sub>68</sub>Cu<sub>7</sub>Ru<sub>17</sub>Si<sub>8</sub> 1/1–1/1–1/1 approximants *Prog. Mater.* Sci. 49 227–61
- [70] Kumar G, Neibecker P, Liu Y H and Schroers J 2013 Critical fictive temperature for plasticity in metallic glasses *Nat. Commun.* 4 1536